STATE OF THE CITY 2014 Mayor Sal Evola Presented by:

Joe Sbranti, City Manager Garrett Evans, Assistant City Manager Neville Vania, Human Resources Manager Representing Tina Olson, Director, Finance & Administration Chief Brian Addington, Police Services



CITY COUNCIL



Sal Evola, Mayor



Pete Longmire, Vice Mayor



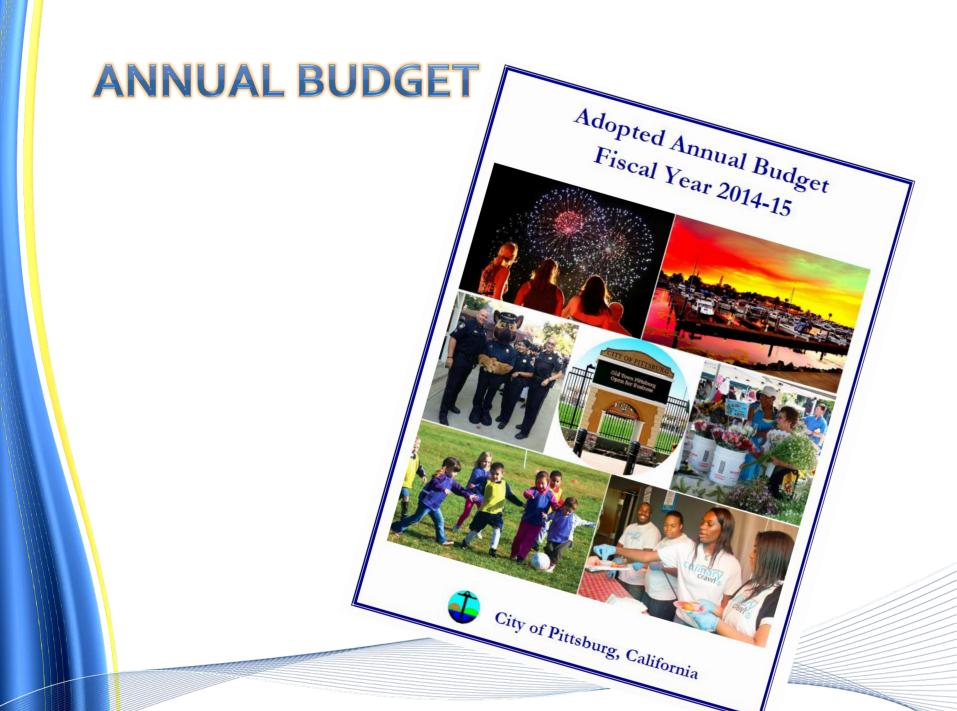
Will Casey, Council Member







Introduction Sal Evola, Mayor



Citywide Improvements Joe Sbranti, City Manager

RESIDENTIAL DEVELOPMENT

- 223 New Single Family Housing starts previous 12 months
- More than 2,200
 new housing units approve/entitled for construction



GRAFFITI ABATEMENT



Call the Graffiti Hotline Phone: (925) 252-4936

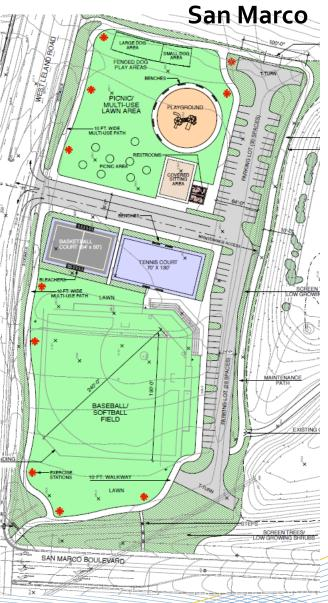


INFRASTRUCTURE PROJECTS

Since Redevelopment ended in 2009, more than \$50 million reinvested into City infrastructure and facilities







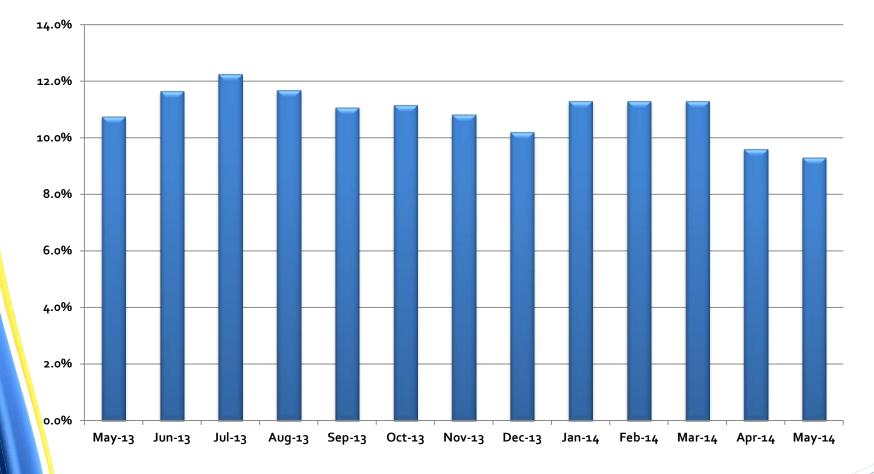


Citywide Development & Projects Garrett Evans, Assistant City Manager

BUSINESS ATTRACTION



UNEMPLOYMENT RATE DECLINING



Pittsburg's Unemployment Rate Dropped to 9.3% in May

CITY PARK FIELD 1 RENOVATION







Ē

PITTSBURG METTLE

NICOLE BARTON Photography

BARTON Photography 27

25

BARTON Photography







WATERFRONT

-

CALIFORNIA THEATRE

June 28

Fallen Heroes, Rising Stars: A Juneteenth Dance Celebration Nā Akua Wahine - Goddesses Sept. 27

0

Rolando Morales Sept. 20

July 12 Peter

Shane Dwight

A IS BACK!!!

Every 3rd Saturday at California Theatre

June 14-25

Marcus Shelby Jazz Orchestra July 12

2014 SUMMER EVENT SERIES

JULY 4TH FIREWORKS BEGINNING AT DUSK PITTSBURG MARINA

2014 SUMMER EVENT SERIES







6 Restaurants Mini Appetizers Music & Prizes 10 Dollars



Financial Overview

Neville Vania, Human Resources Manager Representing Tina Olson Director, Finance & Administration

FINANCE AND ADMINISTRATION STAFF







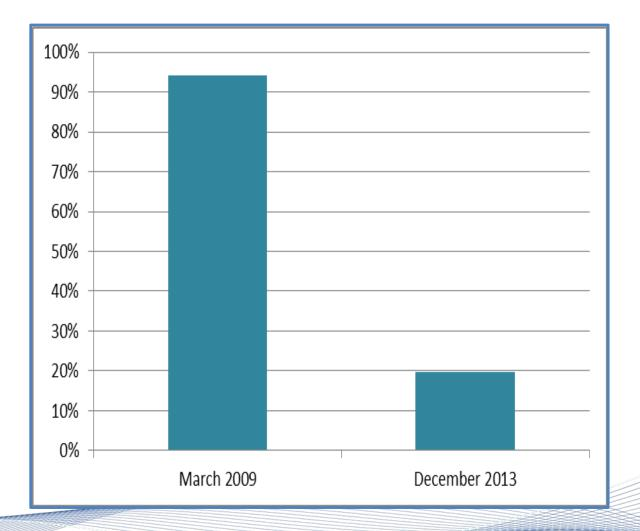
PITTSBURG'S TRANSITION FROM REDEVELOPMENT DEPENDENCE

- Measure P \$3.1 Million Annually
- TransBay Cable -> up to \$1 Million in annual revenues
- > Employee Wage & Benefit Concessions
- Efficiency Improvements automating and streamlining City's processes.
- Continue to encourage housing and commercial development.

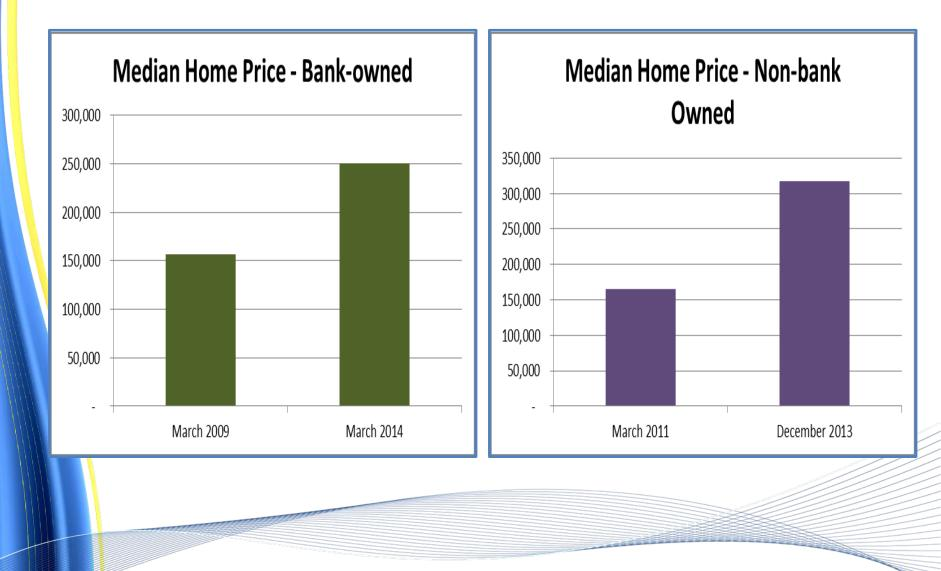
PITTSBURG HOUSING MARKET TRENDS

- Current Housing trends are improving
 - Bank-owned home sales as a percent of total sales fell by 69% since March 2009.
 - –Median home prices rose 43% from March 2013 to March 2014 (\$210,000 to \$300,000)

PITTSBURG HOUSING MARKET TRENDS – BANK OWNED PROPERTIES AS A PERCENT OF TOTAL SALES



PITTSBURG HOUSING MARKET TRENDS – MEDIAN HOME PRICES



FISCAL SUSTAINABILITY ORDINANCE

- Requires Reserves Equal to 30% of Operating Expenses
- Requires One-time Revenues be Deposited into the Budget Stabilization Fund ("BSF").
- Requires Balances in Excess of \$7.5M from BSF fund Street Resurfacing & Prefunding Other Post Employment Benefits ("OPEB")

PITTSBURG'S RATINGS ARE IMPROVING

- Fitch affirmed City's "A+" Rating with a Stable Outlook
- > S&P upgraded the City's Rating from "A-" to "A+" with a Stable Outlook
- S&P upgraded RDA from "BBB+" to "A" with a Stable Outlook

PITTSBURG'S RATINGS ARE IMPROVING

"The city's financial position is solid as exhibited by high fund balances, recent voter approval of a new sales tax, years of prudent cost cutting, and a manageable path to structural balance." (Fitch 2/24/14)

PITTSBURG'S RATINGS ARE IMPROVING

"Seasoned financial management and policymakers have a record of prudent fiscal actions. Institutionalized financial practices are impressive, including a high minimum fund balance policy, new OPEB pre-funding requirements, multi-year forecasting, and a budget stabilization reserve requirement." (Fitch 2/24/14)

BUDGET AND FINANCIAL REPORTING AWARDS

GOVERNMENT FINANCE OFFICERS ASSOCIATION

2013

Distinguished Budget Presentation Award

> PRESENTED TO City of Pittsburg California



California Society of Municipal Finance Officers

౷**ౚఴఀౚఴఀౚఴఀౚఴఀౚఴఀౚఴఀౚఴఀౚఴఀౚఴ**ఀౚఴ

Certificate of Award

Outstanding Financial Reporting Award Fiscal Year Ending June 30, 2012

Presented to the

City of Pittsburg

For meeting the criteria established to achieve the Outstanding Financial Reporting Award.

February 6, 2013

Jawre M Nomure Laura Nomura CSMFO President

Scott Catlett, Chair Professional Standards and Recognition Committee

Dedicated Excellence in Municipal Financial Reporting

REDUCING THE CITY'S OPEB LIABILITY

> OPEB = Retiree Health Benefits.

City's Unfunded Liability to provide Retiree Health Benefits = \$12.4 million.

In January 2014 City opened an account at CalPERS to Pre-fund OPEB with average annual returns of 7.61%.


REDUCING THE CITY'S OPEB LIABILITY

Year 1 of an 11-year Plan to fund OPEB

Liability:

	Annual Minimum OPEB Prefund	Cumulative OPEB Pre-	Annual Investment Returns @
Fiscal year	Amount	funding	
FY_2013-14	<u>\$1,219,113</u>		
FY 2014-15	666,755	1,978,642	157,635
FY 2015-16	666,755	2,803,032	225,307_
FY 2016-17	666,755	3,695,094	298,343
FY 2017-18	666,755	4,660,192	377,344
FY 2018-19	666,755	5,704,291_	462,812
FY 2019-20	666,755	6,833,859	555,277
FY 2020-21	666,755	8,055,890	655,310
FY 2021-22	666,755	9,377,955	763,531
_FY_2022-23_	666,755	10,808,241	880,612_
FY 2023-24	666,755	12,355,608	1,007,276
11-year Total			\$13,362,885
Total Current OPEB Unfunded Liability \$12,400,000			

Police Services Police Chief Brian Addington



POLICE DEPARTMENT

• Fully Staffed

POLICE



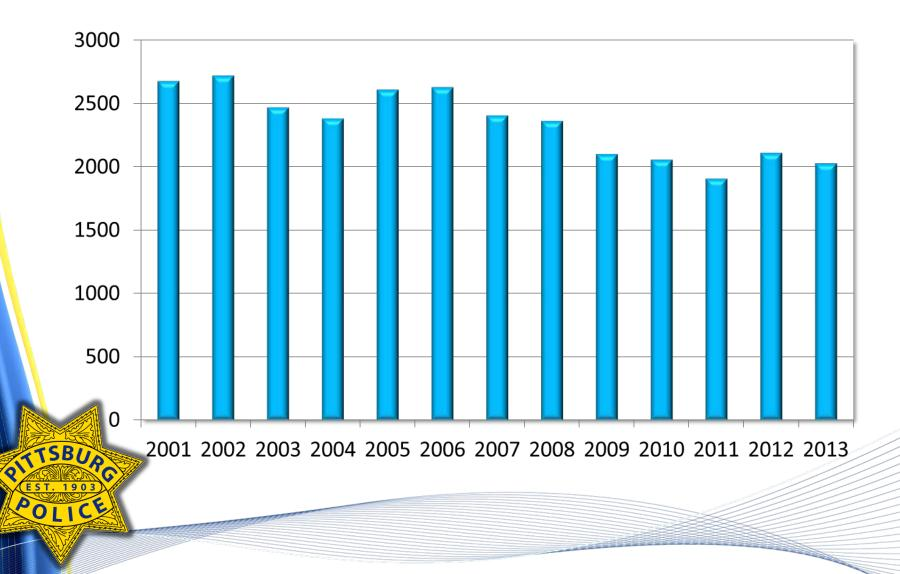


CALLS FOR SERVICE AND ARRESTS

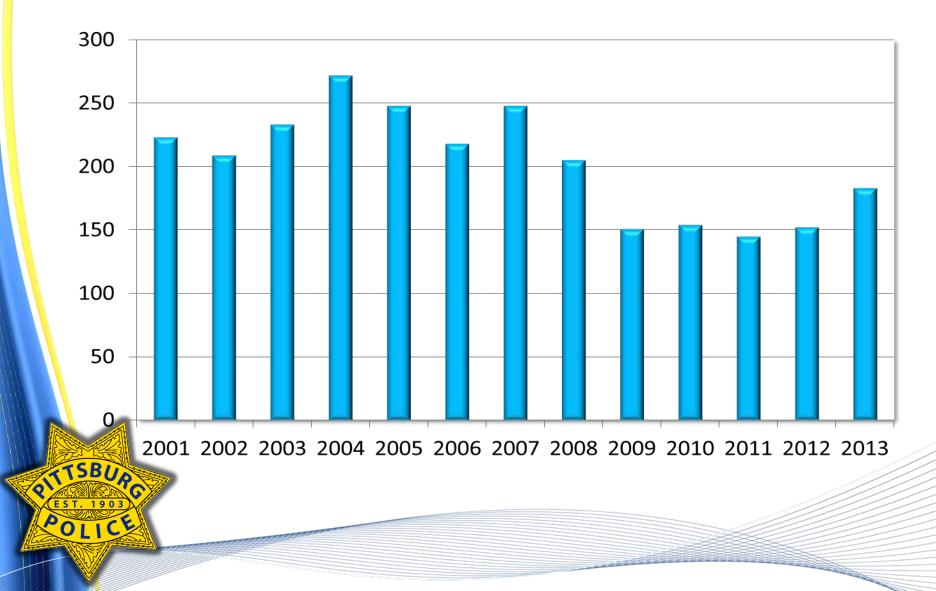
2010	2011	2012	2013
	69,576	69,576	67,349
	calls for service	calls for service	Calls for service
3,770 total arrests	4,798 total arrests	3,968 total arrests	3,269 total arrests
3,526 adult arrests	4,545 adult arrests	3,750 adult arrests	3,074 adult arrests
244 juvenile arrests	253juvenile arrests	218 juvenile arrests	195 juvenile arrests



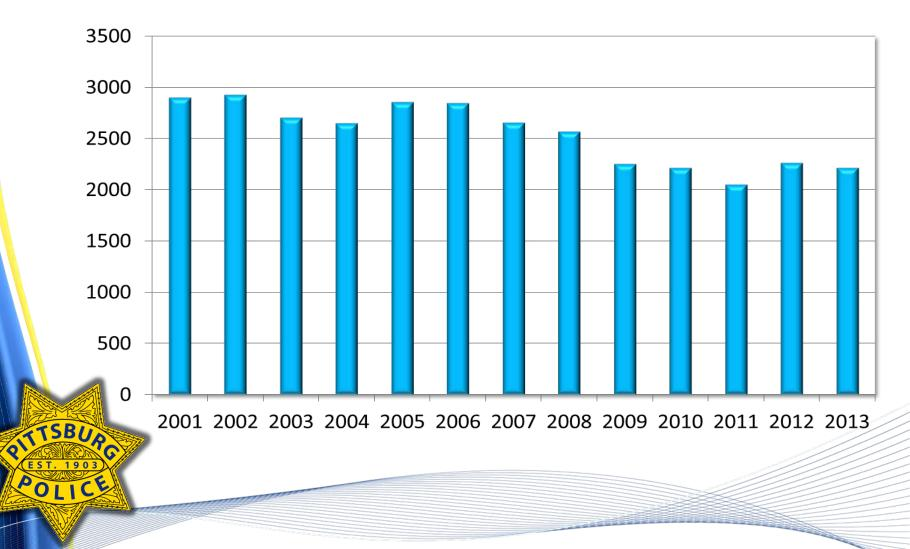
PROPERTY CRIMES



VIOLENT CRIMES



PART I CRIMES (VIOLENT & PROPERTY)



R EST. 1903 POLICE

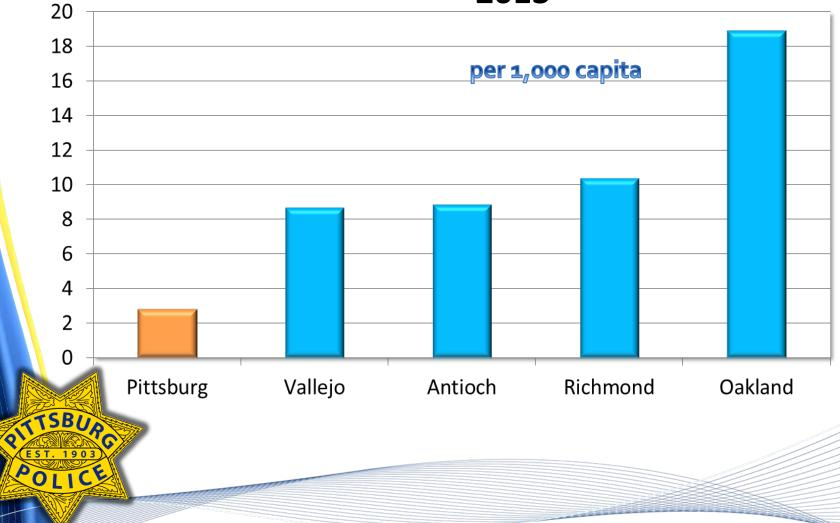
1960 1962 1964 1966 1968 1970 1972 1974 1976 1978 1980 1982 1984 1986 1988 1990 1992 1994 1996 1998 2000 2002 2004 2006 2008 2010 2012



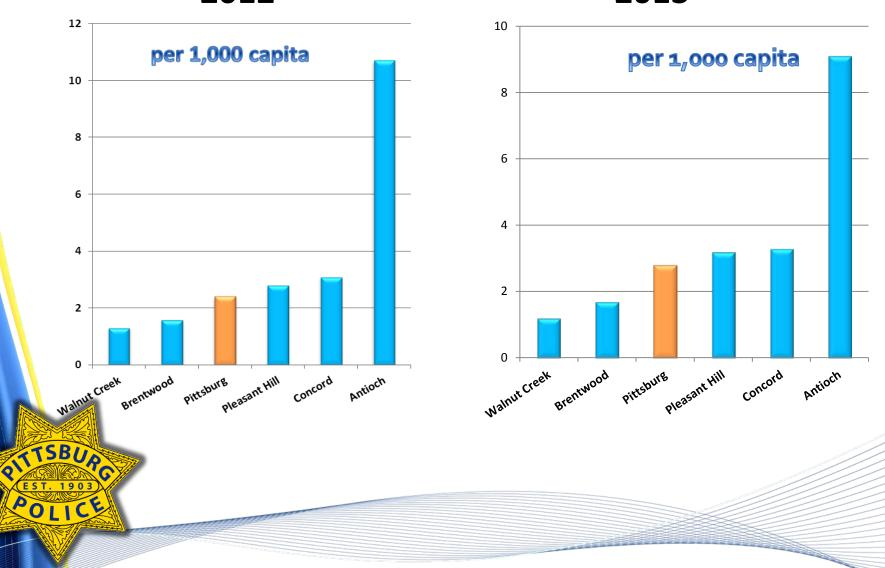
53-YEAR HISTORY

VIOLENT CRIME COMPARISON

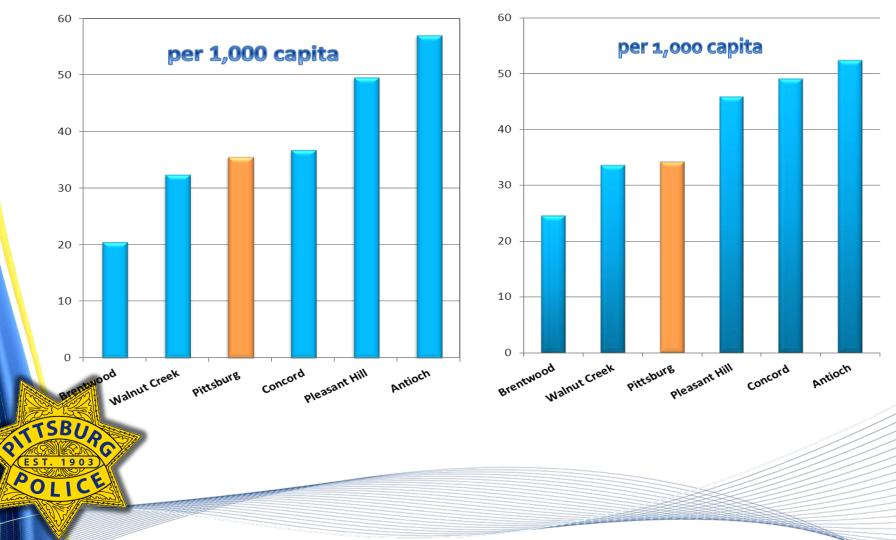
2013



VIOLENT CRIME COMPARISON 2012 2013



PART I CRIME COMPARISON



CODE ENFORCEMENT

2013 Statistics	Complaints	Voluntary Compliance
Public Nuisance	111	96
Weeds, Rubbish, Garbage	633	608
Zoning Violations	306	301
Vehicle Code Violations	241	222
TOTALS	1291	1227 <mark>(95%)</mark>
R EST. 1903 POLICE		



LAW ENFORCEMENT TECHNOLOGY

> Officer Body Cameras
 > City-Wide Camera Project
 > In-Car Cameras







LAW ENFORCEMENT TECHNOLOGY

Automatic External Defibrillator
 License Plate Readers
 Tablets







PITTSBURG UNIFIED SCHOOL DISTRICT

Every Fifteen Minutes

TTSBUA

- Three Full-Time Resource Officers
- Elementary School Visits

SOCIAL HOST ORDINANCE

TSBURG

COLICE

A Guide On What YOU NEED TO KNOW about Pittsburg's SOCIAL HOST ORDINANCE

> Brian Addington Chief of Police

Is There A NEED For This Ordinance

• This ordinance was enacted to prevent underage drinking parties and to hold the hosts of such parties accountable since many youth obtain alcohol through social sources such as older friends, siblings, parents and/or strangers.

• It is worded carefully to target chronic offenders whose guests' behavior disturbs their neighbors, damages property and/or jeopardizes their own or others' safety.



AGENCY COLLABORATION

- Pittsburg Community Court
 Probation
 Office of the District Attorney
 Community-Based
 - Prosecution Program
 - Victim Witness Advocate
 - Gun Buyback





SIGN IN & BE SEATED



AGENCY COLLABORATION

- Contra Costa County's Public Safety Realignment Act (AB109) Program
- Contra Costa Co. Sheriff's Department
- Family Justice Center

WEST CONTRA COSTA FAMILY JUSTICE CENTER SERVING • CONNECTING • EMPOWERING



Promises Made, Promises Kept Sal Evola, Mayor

PROGRESS FROM INNOVATION

City Council, City Staff, Businesses and Residents Worked Together to Accomplish:

Fiscal Sustainability

- > Higher Standard in Quality of Life
- Continued Reduction in Crime
- > Expanded Economic Development
- Job Creation



QUESTIONS & THANK YOU'S